

EQUITY NOTE: ZWACK UNICUM

Recommendation: HOLD (unchanged)

Target price (12M): HUF 16,806 (revised down)

07 Nov 2018

Equity Analyst: Orsolya Rátkai

Phone: +36 1 374 7270

Email: ratkaio@otpbank.hu

We maintain our HOLD recommendation on Zwack Unicum (Zwack HB; ZWCG.BU) with a 12M target price of 16,806 HUF/share, revised down from 17,046 HUF/share. The new target price reflects our updated forecast and the bigger-than-expected changes in the risk-free interest rates. The new target price stands 1% higher than the HUF 16,600 closing price on 7 Nov 2018. Estimated total return is 5% on a 12-month forecast period.

Summary/Earnings Highlights

- The public health product tax (NETA in Hungarian) will rise by 20% from 1 January 1 2019 and from that day Unicum and 'pálinka' will also be taxed, marking the end of the tax exemption they currently benefit from. As it was expected, wholesalers and retailers have started building inventories, which resulted in robust domestic sales growth in the current quarter.
- As a result, Zwack reported a stupendous HUF 3.7bn total net sales income in July-September 2018, surpassing our expectation. Quarterly net sales revenues were 16% higher than one year earlier, due to a 17% increase in domestic sales. Quarterly domestic sales of self-manufactured products gained 23% in year.
- At the same time, market research data reflect strong retail consumption growth in the market of spirits. According to the latest Nielsen survey, the market of spirits increased by 13% in nominal terms between September 2017 and August 2018, while the total market grew by 11%.
- Although raw material prices and other operation-related costs also grew year over year, profitability improved due to favourable product mix (higher share of self-manufactured products in the sales revenue). EBIT increased by an astonishing 46%, to HUF 769m. EBIT and EBITDA rates improved to 20% and 24% respectively, the highest in a decade.
- Net profit jumped by 37% to HUF 635m, resulting in HUF 312 EPS vs. HUF 229 in the July-September period of 2017.
- Due to the noticeably strong stockpiling and its effect on the current business year and the coming one, we revised our sales and profit forecasts, even though the effect of inventory building and the underlying consumption growth cannot be easily uncoupled at the moment. We raised the sales and profit forecasts for 2018/2019, but in return, sales in the coming business years may get under pressure. But we maintain that risks are tilted to the upside concerning our sales forecasts for the coming business years.
- A somewhat higher discount ratio due to rising interest rate environment also added to the decreasing enterprise value.
- We expect EPS for the current business year to increase to HUF 1,194, up from HUF 1,083 last year, while EPS is expected to fall considerably next year. If Zwack



- maintains its usual dividend payout ratio, dividend per share may reach 1,100 HUF/share after the current business year, up from 1,050 HUF/share in 2017.
- Six weeks after Zwack was removed from Hungarian benchmark index BUX, the traded volume of Zwack shares in the Budapest Stock Exchange has not shown significant change. Its market turnover remained at the usual, relatively low level. In the light of trading volume data, we might need to revise our calculation in the coming months and to apply higher small-company discount ratio when evaluating the company.

| Financial Q2 (HUFm) | 2018 | 2017 | YoY |
|------------------------|---------|---------|--------|
| i mariciai Q2 (1101 m) | Jul-Sep | Jul-Sep | Change |
| Domestic sales | 3 332 | 2 854 | 17% |
| Export sales | 402 | 367 | 10% |
| Net sales income | 3 734 | 3 221 | 16% |
| Material-type costs | 1 504 | 1 374 | 9% |
| Gross profit | 2 230 | 1 847 | 21% |
| Employee benefits | 700 | 619 | 13% |
| Depreciation | 130 | 122 | 7% |
| Other operating | | | |
| expenses | 808 | 768 | 5% |
| Total operating | | | |
| expenditures | 1 638 | 1 509 | 9% |
| Other incomes | 177 | 188 | -6% |
| EBIT | 769 | 526 | 46% |
| Pre-tax profit | 769 | 526 | 46% |
| Tax | 134 | 62 | 116% |
| After-tax profit | 635 | 464 | 37% |

| Cumulative quarters | 2018 | 2017 | YoY |
|---------------------|---------|---------|--------|
| (HUFm) | Apr-Sep | Apr-Sep | Change |
| Domestic sales | 6 583 | 5 738 | 15% |
| Export sales | 765 | 724 | 6% |
| Net sales income | 7 348 | 6 462 | 14% |
| Material-type costs | 2 970 | 2 658 | 12% |
| Gross profit | 4 378 | 3 804 | 15% |
| Employee benefits | 1 421 | 1 332 | 7% |
| Depreciation | 264 | 236 | 12% |
| Other operating | | | |
| expenses | 1 629 | 1 436 | 13% |
| Total operating | | | |
| expenditures | 3 314 | 3 004 | 10% |
| Other incomes | 318 | 276 | 15% |
| EBIT | 1 382 | 1 076 | 28% |
| Pre-tax profit | 1 382 | 1 076 | 28% |
| Tax | 253 | 191 | 32% |
| After-tax profit | 1 129 | 885 | 28% |

| Financial Q2 | 2018 Jul-Sep | 2017 Jul-Sep | YoY Change |
|----------------------|-----------------|-----------------|---------------|
| EPS (HUF) | 312 | 229 | 36% |
| 4Q-rolling EPS (HUF) | 1 202 | 1 035 | 16% |
| EBITDA (HUFm) | 899 | 648 | 39% |
| Gross profit rate | 59.7% | 57.3% | 2.4pp |
| EBITDA rate | 24.1% | 20.1% | 4.0pp |
| ROE | 10.8% | 8.4% | 2.4pp |
| 4Q-rolling ROE | 39.1% | 34.7% | 4.4pp |
| ROA | 5.8% | 4.6% | 1.2pp |
| 4Q-rolling ROA | 21.3% | 18.8% | 2.4pp |

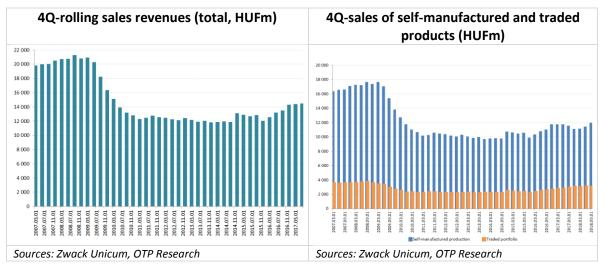
Sources: Zwack Unicum, OTP Research

The details

- Market research data for the period September 2017-August 2018, published by Nielsen in October, reflected strong consumer demand on Hungary's retail market of spirits. On the other hand, regulatory changes to take effect at the very beginning of 2019 also supported the expectations of an extraordinary strong quarter for Zwack Unicum. Robust demand growth due to heavy stockpiling resulted in HUF 3.7bn sales income in the July-September period, surpassing our expectation of HUF 3.5bn.
- Sales revenues of self-manufactured production jumped by 21% YoY to HUF 3.1bn, a level not seen in the past ten years when comparing the previous July-September periods. The relatively low basis also supported the strong growth in figures primarily in the "quality" segment while sales growth in the "prime"

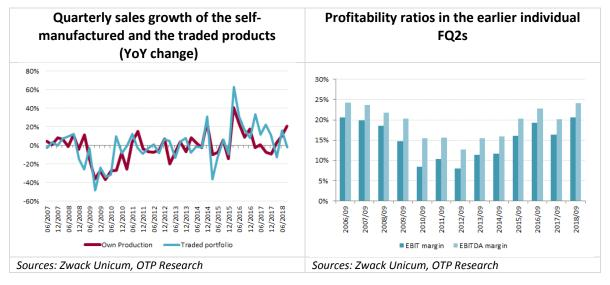


- segment accelerated. Unicum sales increased by more than the 13.7% cumulative growth rate in the prime segment, while the off-trade introduction of Unicum Riserva also supported the positive developments.
- At the same time, the sales of distributed products slightly decreased in the past quarter (-1.8% YoY). Zwack reported cumulative 7.3% YoY increase in the sales of Diageo products, while the cumulative sales growth of other traded products speeded to 5.7% in July-September. It is noteworthy that Zwack reported nearly 24% increase in Diageo sales in the financial first quarter (April-June), which slowed to 7% in the first two financial quarters. That implies that the sales of Diageo products distributed by Zwack suffered a considerable decline in July-September.

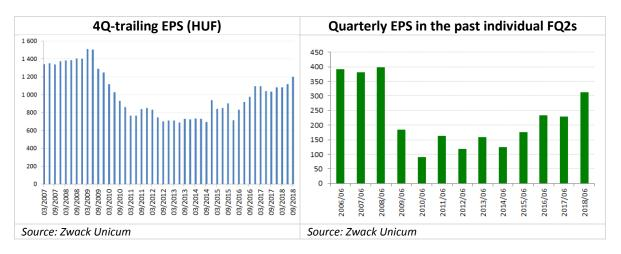


- Material costs increased by 9% YoY in July-September and slowed compared to the April-June period, when Zwack announced that significantly higher herbal base material prices, the weakening HUF, and higher freight costs all dented profitability.
- Quarterly gross profit increased to HUF 2.2bn (+21% YoY), while EBIT jumped to HUF 769m (+46% YoY), and EBITDA rose to HUF 899m (+39% YoY). As quarterly sales growth came from the self-manufactured products with much higher profit content than the distributed portfolio (24.1% vs. 5.0% EBIT ratio), overall quarterly profit margins improved. Gross margin jumped to 59.7%, a multi-year peak, compared to earlier July-September periods. EBIT ratio exceeded 20%, an unusually high level in this period of the year. Zwack's profitability ratio improved despite rising wage costs (due to overall wage increase at the beginning of 2018 and a slight rise in headcount). Zwack keeps spending more on product marketing, to support sales.





- Quarterly pre-tax profit grew by 46% YoY, while after-tax profit rose only by 39% YoY due to higher tax payment, to HUF 635m. Effective tax rate fell to 17% in the July-September, down from 19% in April-June and 22% in January-March. After-tax profit margin improved to 17.0% from 14.4% a year earlier, well above the long-term average when comparing the same period of previous years.
- Zwack reported a quarterly EPS of HUF 312, up from HUF 229 a year earlier. In historical comparison, EPS of July-September 2018 is at ten-year high, when comparing EPS figures of the same period (financial Q2s). Cumulative four-quarter EPS leapt to HUF 1,202, the biggest value in the past decade. The company's announcement suggests that this unusually high profitability may continue in the next quarter, but the subsequent one, starting at the beginning of 2019, looks less promising. Due to the negative effect of higher taxation on demand and as stockpiling fades away, sales income in the last quarter of the 2018/2019 business year is expected to be much less appealing.



Comments

Zwack's sales and profit figures in the July-September period exceeded our quarterly forecast. As it has been announced, the public health product tax (NETA in Hungarian) will rise by 20% from January 1, 2019 and from that day Unicum and 'pálinka' will also be taxed, marking the end of the tax exemption they currently benefit from. As it was expected, wholesalers and retailers have started building inventories while strong consumption also supported strong sales growth.

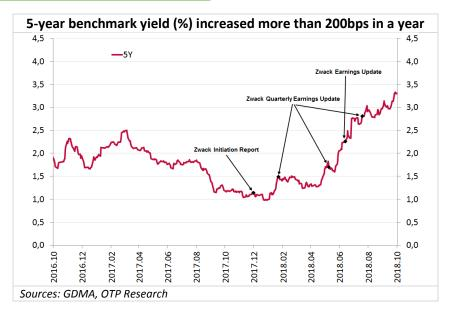


- Higher NETA payment will affect sales volume from 2019 and onward. Therefore
 we earlier revised down our forecast slightly for the current business year and by
 more for the coming years, as detailed in our equity note of June 28, 2018.
- As we wrote before, concerning our sales forecasts for the whole business year
 of 2019/2018, risks are tilted to the upside as the volume of stockpiling is not
 easy to predict.
- As the current growth drivers (heavy stockpiling coupled with general strong retail demand) will remain prevailing in the rest of the year, Zwack's sales performance in financial Q3, in a traditionally high season can be overwhelming.
- Retail spending on spirits in Hungary increased by 11% YoY in value between September 2017 and August 2018, market research company Nielsen reported recently. Total spending growth accelerated, and retail spending amounted to HUF 89bn in that period. Bitters maintain the market leading position with 27% share and tiny increase YoY, while the market share of 'vodka' slightly decreased (24% vs. 24.6%). According to the Nielsen survey, the retail consumption of bitters was around 4.8m litres in the Sept-Aug period compared to 4.4m one year before. Nielsen's market data also confirms our expectation of strong holiday-season sales.
 - At the same time, we have to consider, that stronger-than-expected stockpiling
 in the current quarter affects sales revenues more to the downside in the coming
 quarters starting on January 1, 2019. In this case, level-off may take more time
 than originally anticipated and sales revenues can be under pressure for a longer
 period of time. The distribution contract between Zwack and LVMH will be
 terminated by February 2019, which may also add to concerns about future sales
 developments.

Conclusion

- After recently announced financial figures of the July-September period we revise our short-term forecast and long-term forecast. As demand (both from retailers and consumers) on the short run seems stronger than anticipated we raised our sales and profit forecast for the current business year (ending on March 31, 2019).). In return, we revised slightly down our forecast for the next business year. However, in lack of product-level data, the stockpiling effect can hardly be quantified. Even If we ignore the effect of stockpiling, the coming years will be characterized by steady but slowing consumption growth.
- Rising risk-free rates also have a negative effect on enterprise value, while thanks
 to higher profitability in the current business year we raised slightly our shortterm dividend forecast. Due to the forecast changes we cut our 12-month target
 price to HUF 16,806/share from previous HUF 17,046/share and maintain the
 HOLD recommendation.
- The new target price is 1.2% up from HUF 16,600 closing price as of Nov 7, 2018 and equals 5.0% 1Y expected total return.





Risks surrounding our forecast

As Zwack does not publish either product level data or data on sold quantities, the uncertainty regarding our sales forecast is moderate to high. When analysing different scenarios we suppose the demand's price elasticity is near -1 but, due to lack of information we did not calculate with the probably existing substitution effect among different products or different brands. The substitution effects can play a role as the relative price of Unicum products will be higher after tax changes compared to competitors' products. We emphasize, for lack of available data the forecast bears a considerable uncertainty both to the downside and the upside. When new information emerges, we will update our forecast.

| Profit & Loss Statement (HUF m) | 2015/2016 | 2016/2017 | 2017/2018 | 2018/2019F | 2019/2020 F | 2020/2021F |
|---------------------------------|-----------|-----------|-----------|------------|-------------|------------|
| Domestic net sales | 11 033 | 12 854 | 12 418 | 13 844 | 12 897 | 13 424 |
| Export sales | 1 425 | 1 427 | 1 540 | 1 602 | 1 666 | 1 732 |
| Net sales income | 12 458 | 14 281 | 13 958 | 15 445 | 14 563 | 15 156 |
| Material-type costs | 5 306 | 6 044 | 6 032 | 6 969 | 6 646 | 6 582 |
| Gross profit | 7 152 | 8 237 | 7 926 | 8 477 | 7 917 | 8 574 |
| Total operating | | | | | | |
| expenditures | 5 781 | 6 021 | 6 051 | 6 234 | 6 496 | 7 109 |
| EBIT | 2 160 | 2 959 | 2 580 | 2 825 | 2 026 | 2 100 |
| Pre-tax profit | 2 177 | 2 940 | 2 582 | 2 825 | 2 026 | 2 100 |
| Tax | 483 | 714 | 378 | 395 | 284 | 294 |
| Profit after tax | 1 694 | 2 226 | 2 204 | 2 429 | 1 742 | 1 806 |
| Dividend | 1 725 | 2 137 | 2 137 | 2 239 | 1 730 | 1 730 |
| EPS (HUF) | 832 | 1 094 | 1 083 | 1 194 | 856 | 888 |
| DPS (HUF) | 850 | 1 050 | 1 050 | 1 100 | 850 | 900 |



| Balance sheet (HUFm) | 2015/2016 | 2016/2017 | 2017/2018 | 2018/2019F | 2019/2020F | 2020/2021F |
|----------------------------|-----------|-----------|-----------|------------|------------|------------|
| Property, plant, equipment | 2 845 | 2 891 | 3 205 | 3 500 | 3 710 | 3 803 |
| Intangible assets | 119 | 106 | 89 | 94 | 103 | 103 |
| Non-current assets | 3 283 | 3 157 | 3 447 | 3 839 | 4 068 | 4 168 |
| Inventories | 1 876 | 1 862 | 2 185 | 2 166 | 2 178 | 2 266 |
| Recievables and other | . 0.0 | . 662 | 2 .00 | 2.00 | 2 .70 | 2 200 |
| current assets | 2 162 | 2 208 | 2 275 | 2 347 | 2 298 | 2 441 |
| | | | | | | |
| Cash and cash equivalents | 2 257 | 2 809 | 2 770 | 2 782 | 2 965 | 2 890 |
| Current assets | 6 295 | 6 879 | 7 230 | 7 294 | 7 442 | 7 596 |
| TOTAL ASSETS | 9 578 | 10 036 | 10 677 | 11 133 | 11 510 | 11 764 |
| Share capital | 2 000 | 2 000 | 2 000 | 2 000 | 2 000 | 2 000 |
| Capital reserve | 165 | 165 | 165 | 165 | 165 | 165 |
| Retained earnings | 4 045 | 4 558 | 4 662 | 4 311 | 4 331 | 4 557 |
| Total Equity | 6 210 | 6 723 | 6 827 | 6 476 | 6 496 | 6 722 |
| Long-term loans and other | | | | | | |
| liabilities | 360 | 427 | 410 | 406 | 389 | 389 |
| Non-current liabilities | 360 | 427 | 410 | 406 | 389 | 389 |
| Loans and credits | 0 | 0 | 0 | 20 | 23 | 11 |
| Payables and other short- | | | | | | |
| term liabilities | 2 310 | 2 889 | 3 384 | 4 156 | 4 576 | 4 618 |
| Current Liabilities | 3 008 | 2 886 | 3 440 | 4 250 | 4 625 | 4 653 |
| TOTAL EQUITY AND | | | | | | |
| LIABILITIES | 9 578 | 10 036 | 10 677 | 11 133 | 11 510 | 11 764 |

| CONSOLIDATED CASH FLOW (HUFm) | | | | | | |
|-------------------------------|-----------|-----------|-----------|------------|------------|------------|
| | 2015/2016 | 2016/2017 | 2017/2018 | 2018/2019F | 2019/2020F | 2020/2021F |
| EBITDA | 2 674 | 3 474 | 3 068 | 3 376 | 2 606 | 2 735 |
| Cash flow from operation | 2 132 | 2 601 | 2 854 | 3 718 | 2 731 | 2 250 |
| Cash flow from investment | -698 | -371 | -765 | -923 | -790 | -714 |
| FCFF | 1 434 | 2 230 | 2 089 | 2 795 | 1 941 | 1 536 |
| FCFE | 1 445 | 2 232 | 2 091 | 2 815 | 1 944 | 1 511 |

Sources: Zwack Unicum, OTP Research

Deduction of 12M Target Price

| | | | | | | | FCFE in the |
|-------------------------------------|-----------|-----------|-----------|-----------|-----------|-----------|-----------------|
| Zwack's valuation (HUFm) | Base Year | 2019/2018 | 2020/2019 | 2021/2020 | 2022/2021 | 2023/2022 | explicit period |
| | | | | | | | |
| FCFE | 2 091 | 2 815 | 1 944 | 1 511 | 2 177 | 1 985 | |
| Discount factor | 0,92 | 0,91 | 0,91 | 0,91 | 0,91 | 0,90 | |
| DCF | 1 916 | 2 575 | 1 772 | 1 373 | 1 973 | 1 789 | 9 48 |
| Terminal value (HUFm) | | | | | | | 31 42: |
| Net present value (HUFm) | | | | | | | 28 13: |
| Net debt | | | | | | | -2 350 |
| Equity value (HUFm) - June 30, 2019 | | | | | | | 30 48 |
| Number of shares (pcs) | | | | | | | 2 035 000 |
| Expected return on equity | | | | | | | 9,39 |
| 12M Target price (DCF) | | | | | | | 16 38: |
| 12M Target price (DDM) | | | | | | | 17 23 |
| 12M Weighted Target price (HUF) | | | | | | | 16 80 |
| Current price | | | | | | | 16 600 |
| Upside/Downside | | | | | | | 1,29 |
| TR Upside/Downside | | | | | | | 5,0% |

Source: OTP Research

Risks surrounding Zwack's economic activity

Regulatory risk: In recent years regulatory changes in the industry caused headwinds to the company's profitability. The most notable was the liberalization of spirit distillation at home in small quantities in 2010. The EU lately expressed criticism on discriminative taxing policy of spirits in Hungary and threatened to start infringement process against



Hungary. The new regulatory changes (increase of NETA) are aimed to resolve this conflict with the EU and increase budget revenues at the same time.

Exchange-rate risk: As the company operates in foreign markets as well and the share of export is increasing among the revenues, in case of an appreciating HUF the exchange-rate risk can be an issue, if not managed properly. At the moment, the weakening HUF poses more risks on the cost side, as most of Zwack's raw materials' price is denominated in EUR, so a significant depreciation of the HUF against the EUR could weigh on the company's profitability. That can be counterbalanced to a certain extent by the higher export revenue in HUF.

Cost-inflation risk: Due to the improving economic conditions and labour shortages in various industries, real wages started to increase significantly in 2016 and kept on rising last year. This landscape is hardly expected to change in the near future. As Zwack's business is somewhat labour-intensive (the share of personnel cost is around 30%), it will be heavily affected by sustaining high wages denting in profitability.



Notes:

The initiation report, which contains the assumptions of the models used, is available here.

The valuation methodology used in this present equity research note to determine our price targets and recommendations is available here. (Also available in Hungarian)

This investment recommendation has not used proprietary models.

The risk warning, which includes the adequate explanations of the length of time of the investment to which the recommendation relates as well as a sensitivity analysis of the assumptions, is indicated in the part of this recommendation where the length of time and the risks of the investment are presented.

Any information relating to the date and time for the price mentioned in this recommendation is revealed in the part of the recommendation where the given price is indicated.

OTP Bank Plc's recommendations and price targets history for Zwack Unicum in the past twelve months:

| Date | Recommendation | Target Price | Publication |
|------------|----------------|--------------|---------------------------|
| 15/12/2017 | BUY | HUF 17,668 | Initiation Coverage |
| 06/02/2018 | HOLD | HUF 17,781 | Quarterly Earnings Update |
| 24/05/2018 | HOLD | HUF 17,891 | Quarterly Earnings Update |
| 28/06/2018 | HOLD | HUF 17,046 | Earnings Update |
| 20/07/2018 | HOLD | HUF 17,046 | News Comment |
| 03/08/2018 | HOLD | HUF 17,046 | Earnings Update |
| 13/09/2018 | HOLD | HUF 17,046 | News Comment |
| 07/11/2018 | HOLD | HUF 16,806 | Quarterly Earnings Update |

| Period | Recommendations | Percent of recommendation |
|--------|-----------------|---------------------------|
| | BUY | 100% |
| 2017Q4 | HOLD | 0% |
| | SELL | 0% |
| | BUY | 0% |
| 2018Q1 | HOLD | 100% |
| | SELL | 0% |
| | BUY | 0% |
| 2018Q2 | HOLD | 100% |
| | SELL | 0% |
| | BUY | 0% |
| 2018Q3 | HOLD | 100% |
| | SELL | 0% |

The list of all recommendations made in the past 12 months is available here.

Disclaimer 1

This research/commentary was prepared by the assignment of the Budapest Stock Exchange Ltd. (registered seat: 1054 Budapest, Szabadság tér 7. Platina torony I. ép. IV. emelet; company registration number: 01-10-044764, hereinafter: BSE) under the agreement that was concluded by and between BSE and OTP Bank Plc (registered seat: H-1051 Budapest, Nádor utca 16., Hungary, company registration number: 01-10-041585, hereinafter: OTP Bank or Investment Service Provider).



The BSE shall not be liable for the content of this research/commentary, especially for the accuracy and completeness of the information therein and for the forecasts and conclusions. The Service Provider is entitled to all copyrights regarding this research/commentary however BSE is entitled to use and advertise/disseminate it without amending its content.

This research/commentary shall not be qualified as investment advice specified in Point 9 Section 4 (2) of Act No. CXXXVIII of 2007 on Investment Firms and Commodity Dealers and on the Regulations Governing their Activities. Furthermore, this document shall not be qualified as an offer or call to tenders for the purchase, sale or hold of the financial instrument(s) concerned by the research/commentary.

Disclaimer 2

- 1. Pursuant to the Commission-delegated regulation 2017/565/EU of the European Parliament, the content of this document shall be considered as an investment research, which recommends or suggests an investment strategy, explicitly or implicitly concerning one or more financial instruments or the issuers of financial instruments, including any opinion as to the present or future value or price of such instruments. The statements in this investment research contain objective or independent explanation. Furthermore, pursuant to Directive 2014/65/EU of the European Parliament and of the Council, this document shall be considered as investment recommendation. This document does not take into account investors' individual interests, circumstances, or objectives; therefore, in the absence of personal recommendation, it shall not be considered as an investment advice.
 - OTP Bank intends to make this document available to its clients or to the public, or to make it accessible to other persons in a way that allows this document to be disseminated to the public.
- 2. Information herein reflects the market situation at the time of writing. It provides only momentary information and may change as market conditions and circumstances develop. Additional information may be available on request. Where a figure relates to a period on or before the date of communication, the figure relates to the past and indicates a historic data. Past performance is not a reliable indicator of future results and shall be not treated as such. OTP Bank makes no representation or warranty, express or implied, is made regarding future performance of any financial instrument mentioned in this communication. OTP Bank shall have no liability for the information contained in this for any loss or damage whether direct, indirect, financial, economic, or consequential, whether or not caused by the negligent act or omission of OTP Bank, provided that such limitation of liability shall not apply to any liability which cannot be excluded or limited under the applicable law.
- 3. The issuer of this report does not claim that the information presented herein is perfectly accurate or complete. However it is based on sources available to the public and widely believed to be reliable. Also the opinions and estimates presented herein reflect a professional subjective judgment at the original date of publication and are therefore subject to change thereafter without notice. Furthermore there can be no guarantees that any market developments will unfold as forecasted. Opinions and estimates constitute our judgment and are subject to change without notice.
- 4. The issuer(s) of the product(s) mentioned in this document do not hold more than 5% of OTP Bank's registered capital. OTP Bank is a market maker of the financial instrument that is discussed in this document. Neither was OTP Bank a lead-manager (organizer) or joint lead manager (organizer) of any public placement of the issuer's financial instruments (e.g. securities) in the previous 12 months. Regarding investment services defined in Sections A and B of Annex 1 of Directive 2014/65/EU, OTP Bank is not a party of the agreement with the issuer. OTP Bank maintains a conflict of interest policy and it keeps such records, and is has requirements that regulate the transmission of bank secrets and securities secrets, which requirements shall be considered as the effective internal organizational and management solutions as well as information barriers to prevent or manage conflicts of interest. The remuneration of the person(s) participating in preparing the recommendation is not directly related to the transactions carried out as part of the investment services specified in Sections A and B of Annex 1 of Directive 2014/65/EU, or to transactions carried out by them or by other legal entities of the same group or to trading fees that they or another legal person of the same group receive. OTP Bank does not hold net long or short positions that exceed 0.5% threshold of the issuer's total registered capital.



- 5. OTP Bank has developed appropriate internal procedures for (i) the personal transactions and tradings of financial analysts and other relevant persons, (ii) the physical separation of the financial analysts involved in the production of investment research and other relevant persons; moreover, information barriers have been implemented, (iii) for accepting and managing incentives and remuneration.
- 6. This communication does not contain a comprehensive analysis of the described issues; it is only for information purposes. No part, chapter, or the entirety of this information shall be considered as investment advice, not even if any part of this document contains a description of a certain financial instrument in terms of its possible price or yield development, and the related investment options. This information shall not be considered as legal, tax or accounting advice.
- 7. This information reflects the market situation at the time when the document was prepared. You may request more information from OTP Bank. This document was prepared based on publicly accessible information made available to OTP Bank from one or more sources. This document was prepared using data, facts and information from the following essential sources: Bloomberg, Reuters, Hungarian Central Statistical Office, Eurostat, Magyar Nemzeti Bank (Hungary's central bank), and European Central Bank (ECB). Although the information in this document has been prepared in good faith from sources that OTP Bank believes to be reliable, we do not represent or warrant its accuracy or completeness. This document represents the opinion and estimations of analysts at OTP Research, based on publicly available data. You may receive different recommendation from the staff of OTP Bank, in particular if you are provided investment advice based on an investment advice agreement. The content of this document is based on the opinion of OTP Research's analyst at the time when the document was prepared, and they may be subject to change at any time in the future without further notice.
- 8. Please be informed that, irrespective of the statements of this investment research, OTP Bank is entitled to deal or trade as market maker, acting in good faith and in accordance with the usual way of market-making, with the financial instruments distributed by the issuer(s) specified in this document, as well as to provide other investment activities or ancillary (investment) services, and/or other financial or ancillary financial services to the issuer and other persons.
- 9. This document shall not be a basis for any further analysis in relation to the financial instruments contained therein. Any reference in this document to the future distribution of a financial instrument shall be construed as indicative, preliminary and informative, and any analysis of such financial instrument is exclusively based on publicly available information listed in the respective prospectus or announcement. The content of this document shall not imply that OTP Bank acts as an agent, a fiduciary, or an advisor to, or on behalf on, any prospective purchaser of the financial instruments discussed herein.
- 10. For certain persons, access to the products and/or services discussed in this document may not be granted, or it may be limited. The act of preparing this document by OTP Bank, its uploading to the website, its publication may under no circumstances be considered as OTP Bank's intention to make available product and/or service information in the prospectus to persons whom any country or state prohibits from having or obtaining the given product and/or service, including the promotion and the advertisement thereof. This communication and any of the financial instruments and information contained herein are not intended for the use of private investors in the UK and US. OTP Bank is not allowed to provide direct investment services to US investors. Any individual decision or investment made based on this publication is made solely at the risk of the client and OTP Bank shall not be held responsible for the success of the investment decisions or for attaining the Client's target.
- 11. This publication contains generic presentation of information and knowledge, thus it does not take into account the individual clients' unique and special interests, financial condition, or their ability and willingness to take risks. Therefore please contact our staff or contact your banking consultant for advice before you make an investment decision. The assessment and the consideration of the individual circumstances is provided by the suitability and compliance tests that assess clients' financial knowledge, experience, risk-taking abilities, as well as the examination of the target market.
- 12. Before making an informed decision to invest and to use the services, please carefully read through all documents, including the documentation, prospectus, regulations, terms and conditions, announcements and key information documents for that product/service, and carefully consider the subject, the risk, the fees and



costs of your investment, the possibility of any loss, and seek information about the tax regulations regarding the product and the investment. The prices of financial instruments and securities are changing, outrights sales are realized at then current market which involve prices, may losses. The information and opinions in this document do not substitute or take the place of the issuance documentation for the given financial assets (e.g. prospectus, fund management rules), or their brochures or announcements.

- 13. You assume total responsibility and risk for any specific decision or investment; OTP Bank shall not be held responsible for the effectiveness of investment decisions or for reaching your purpose, nor for the individual investment decision made based on this document or any part thereof, or for their consequences. Investments in financial instruments carry a certain degree of risk, which may affect the effectiveness of the investment decision, and investors may not receive the whole amount they had expected the investment to yield in their investment targets; they may not preserve even the invested amount, therefore the invested capital might even decrease, be wholly lost, or even lead to additional payment obligation.
- 14. Trading with leveraged products (such as foreign exchange contracts, or shares and indices that have underlying products) carries a considerable amount of risk, and these products are not suitable for all investors. Trading with leveraged products carries the risk of losing all capital, and it may incur losses that exceed the amount invested.
- 15. The figures and information described herein refer to the past, and past performance is not a reliable indicator of future yields, changes, or performance.

The changes on money and capital markets, the fluctuation of prices, the development of investments and their yields are influenced by the combined effect of multiple factors; one important factor of them is the change in investors' expectations. The development of prices, the future yield of financial assets, indices or indicators, the examination of their changes, trends, and future performance is based on estimations and forecasts, which forecasts do not allow reliable conclusions to be drawn about the future moves of prices, real future yields, changes, or performance. For each product and service, please assess their tax accounting implications, and other tax consequences, taking into account that they cannot be precisely assessed without knowing the effective tax regulations of the client's individual circumstances; and these legislative provisions as well as the circumstances may change over time.

- 16. OTP Bank reserves the right to modify this document in the future, without prior notice.

 The planned frequency of updates to the recommendation is quarterly. The initiation report preceding this research was published on 18 December 2017.
- 17. OTP Bank (business registration number: 01-10-041-585; registered seat: Nádor utca 16., Budapest H-1051, Hungary; authorised by Magyar Nemzeti Bank (former supervisory authority: Hungarian Financial Supervisory Authority, 'PSZÁF'). Supervisory authority: Magyar Nemzeti Bank (National Bank of Hungary H-1054 Budapest, Szabadság tér 9); financial customer services: H-1013 Budapest, Krisztina krt. 39. The terms and conditions of this equity research and disclaimer shall be governed by and construed in accordance with Hungarian law.
- 18. Please note that the Internet is not a secure environment and OTP Bank does not accept any liability for any loss caused by the result of using this report in a form altered or delayed by the wilful or accidental interception, corruption or virus infection.
- 19. OTP Bank, in compliance with the applicable law, assumes no responsibility, obligation, warranty or guarantee whatsoever for any direct or indirect damage (including losses arising from investments), or for the costs or expenses, detrimental legal consequences or other sanctions (including punitive and consequential damage) sustained by any natural or legal person as a result of the purchase or sale of financial instruments or engaging investment services described herein, even if OTP Bank was warned of the possibility of such occurrences.
- 20. If you received this document from OTP Bank Plc, then it was sent to you with your previous consent. You may withdraw this permission by sending an e-mail to research@otpbank.hu or writing a letter addressed to



'Research Center', Hungary H-1051, Budapest, Nádor utca 21. Please refer to your name and e-mail address in both cases.

21. The personal data in this investment research are processed by OTP Bank. The legal basis for processing the data is the legitimate interest of OTP Bank. The detailed information about the processing of personal data and the related rights of data subjects is available here.

This document was prepared by: Orsolya Rátkai Senior Equity Analyst OTP Research

This document was finalized at 7:03:14 PM on 07 November 2018