## CEE Equity Research | Hungary | Security printing 15 August 2023

# **ANY Security printing**

## BUY (unch.)

Target price (12M ex-div): HUF 2,450 (unch.)

	-	-					
HUF million	Q2/22	Q2/23	Chg. (y-o-y)	2,200			
Revenues	11,691	15,011	28%	2,000			
EBITDA	1,731	2,271	31%	2,000	كسم		
EBIT	993	1,648	66%	1,800	ليسر		
Net profit	549	1,021	86%	1,600			
EPS (HUF)	38	71	86%		- Verm		
Export ratio	37%	54%	16.6%pt	1,400			
EBITDA marg.	14.8%	15.1%	0.3%pt	1,200			
EBIT marg.	8.5%	11.0%	2.5%pt	1,200			
				1,000			
				08/22 12/22 ANY	04/23 08/23 BUX Index		
Share price close as of 15/08/2023			1,610	Bloomberg	ANY HB		
Number of shares [mn] (w/o own shares)			14.3	Reuters	ANYH.BU		
Market capitalization [HUF bn/EUR mn] 2			23.9/64.5	Free float	58%		
Daily turnover 12M [EUR th]			23.0	52-week range	HUF 1,350-1,760		

Equity Analyst Gabor Bukta +361 489 2272 g.bukta@con.hu

55-61 Alkotás Street, Budapest www.con.hu

## Outstanding H1 EPS could spur DPS expectations

Summary: ANY Security Printing Co. posted a net profit of HUF 1,021mn (+86% YoY) on net sales of HUF 15.0bn (+28% YoY) for Q2/23, boosted by the extraordinary contribution of export sales. H1 net profit came in at HUF 1.5bn vs HUF 1.6bn a year ago (-9% YoY), but the base period was favourably affected by the pent-up demand for personal documents, as well as the additional income from election ballots. During Q2, ANY benefitted from the launch of the enormous Angolan project and other export projects, which together accounted for 54% of total sales. However, high interest rates and unfavourable FX movements resulted in an additional cost of c. HUF 200mn in the quarter. Overall, ANY reported a solid set of results, which we warmly welcome. The trend is completely different compared to the last year when H2 profit slumped. The Company earned an EPS of HUF 104 in the first half of this year. It's worth noting that we conservatively expect an EPS of HUF 189 for the full year, but EPS may exceed HUF 200 in 2023, translating into a DY of at least 12%, above the current HGB yields on all tenors.

#### Key positives:

- Booming export sales and export ratio
- o A more value accretive sales mix and margin expansion
- o Outstanding EPS could spur dividend expectations
- $_{\odot}\text{COSG/sales}$  ratio drops as price of materials being on the decline
- Key negatives:
  - o Falling demand for Romanian form products
  - o Interest expenses grew due the need of revolving financing
  - $_{\odot}\,\text{FX}$  revaluation weighed on results, but it may recover in H2
- Sales amounted to HUF 26bn (+13%) in H2. The growth predominantly stemmed from the growing volume of export projects. Export sales reached HUF 12.9bn in the first half of 2023, resulted in an export ratio of 49%. The launch of the Angolan project may added

alone around EUR 10mn in Q2, based on our estimate. Regarding these figures, it was a record H1 in the history of the Company both in absolute and relative terms. Export sales mix started to shift toward the value accretive security and card production, while the Romanian sales dropped significantly due to the falling demand for the more traditional form products. We also note that the impact of the growing export sales could amplify in H2 due to the expected rise in volumes, as well as if the HUF depreciated vs the US dollar and the euro.

- EBIT came in at HUF 1.6bn (+66% YoY), EBITDA totalled HUF 2.3bn (+31% YoY). COGS rose by 5% YoY in Q2 or 3% in H1. Falling commodity prices and lower material costs also contributed to the margin expansion. Importantly, we see further room for price decreases from the side of the suppliers if the economy worsens, so it could be a tailwind onwards. Albeit, a downside risk relates to material costs looks limited at this stage in our view.
- Earlier this year we argued that the high yield environment and uncertainty will not last forever, so it's worth thinking about what comes next. We consider ANY as one of the most attractive small-cap stories in the region due to the limited competition in the sector, as well as the Company's growth story, know-how and the announced deal with Angola, which will add billions of HUF in sales annually in the next 10 year. Moreover, EU and HU municipality elections will also boost results in 2024.
- We reiterate our 12m ex-div TP at 2,450 HUF/sh. If we add our conservative DPS forecast of 189 HUF/sh to the TP, the stock offers roughly 64% upside potential on a 12-month horizon.

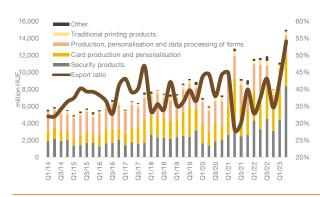
#### **PROFIT AND LOSS [HUF MILLION]**

[HUF mn, except per share]	2022				2023		Q2 chg.	
	Q1	Q2	Q3	Q4	Q1	Q2	Y-o-Y	Q-o-Q
P&L								
Revenue	11,574	11,691	11,905	8,010	11,164	15,011	28%	34%
Gross profit	4,431	3,018	3,123	2,053	4,014	5,863	94%	46%
EBITDA	2,044	1,731	1,396	620	1,447	2,271	31%	57%
EBIT	1,485	993	792	317	859	1,648	66%	92%
Net financials, tax, minority	-398	-444	-408	-91	-389	-627	41%	61%
Net profit / (loss)	1,086	549	385	226	470	1,021	86%	117%
EPS [HUF]	76	38	27	16	33	71	86%	117%
Total Sales								
Security products	4,338	3,311	4,501	3,142	4,421	8,395	154%	90%
Card production	3,389	3,852	3,622	2,439	3,167	3,390	-12%	7%
Form production	3,243	3,723	2,637	1,764	2,853	2,549	-32%	-11%
Traditional printing products	392	536	560	619	466	468	-13%	0%
Other	212	269	585	47	257	209	-22%	-19%
o/w export sales								
Security products	381	236	1,750	550	1,148	5,183	2096%	351%
Card production	278	450	676	290	857	541	2090 %	-37%
Form production	2,950	3,407	2,210	1,661	2,509	2,235	-34%	-11%
Traditional printing products	2,350	61	64	91	105	2,200	-54%	-73%
Other	139	229	430	178	159	135	-41%	-15%
Export ratio	32.8%	37.5%	<b>43.1%</b>	34.6%	42.8%	54.1%	16.6%pt	11.3%pt
								'
Margins								
Gross margin	38.3%	25.8%	26.2%	25.6%	36.0%	39.1%	13.2%pt	3.1%pt
EBIT margin	12.8%	8.5%	6.7%	4.0%	7.7%	11.0%	2.5%pt	3.3%pt
EBITDA margin	17.7%	14.8%	11.7%	7.7%	13.0%	15.1%	0.3%pt	2.2%pt
Net profit margin	9.4%	4.7%	3.2%	2.8%	4.2%	6.8%	2.1%pt	2.6%pt

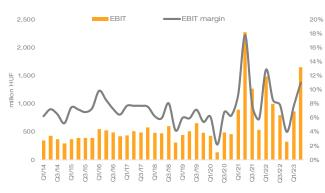
Source: ANY Security Printing, Concorde Research

### CONCORDE RESEARCH

#### Quarterly sales breakdown



#### Quarterly EBIT & EBIT margin

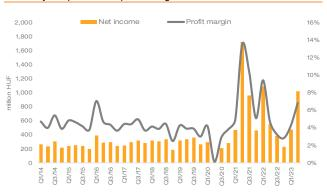


Source: ANY Security Printing, Concorde Research

Development of quarterly EBITDA & EBITDA margin



#### Quarterly net profit & net profit margin



Concorde Securities Ltd. does and seeks to do business with companies covered in its research reports. As a result, investors should be aware that the firm may have a conflict of interests that could affect the objectivity of this report. Investors should consider this report as only a single factor in making their investment decision. For analysts' certification and other important disclosures, please refer to the "Disclaimer" section at the end of this report. DISCLAIMER I.

This research report has been prepared by Concorde Securities Ltd., a full-service Hungarian investment banking, investment management and brokerage firm. Concorde Securities Ltd. is under the supervision of the National Bank of Hungary in its capacity as financial supervisory authority.

Concorde Securities Ltd. is registered in Hungary and does not have any subsidiaries, branches or offices outside of Hungary. Therefore we are not allowed to provide direct investment banking services to US investors and restrictions may apply to our potential investment banking services according to your country's jurisdiction.

Our salespeople, traders and other professionals may provide oral or written market commentary or trading strategies to our clients that reflect opinions that are their own and may be contrary to the opinions expressed in our research products, and our proprietary trading and investing businesses may make investment decisions that are inconsistent with the recommendations expressed by our analysts or traders.

Our research, sales and trading professionals are paid based on the profitability of the respective divisions of Concorde Securities Ltd., which from time-to-time may include revenues from the firm's capital market activity. Concorde Securities Ltd. does not prohibit analysts, salespeople and traders from maintaining a financial interest in the securities or futures of any companies that they cover or trade on their clients' behalf in strict compliance with the Hungarian Capital Markets Act.

#### ANALYSTS CERTIFICATION

The research analysts undersigned and responsible for the preparation of this report hereby certify that (i) the views expressed in this research report accurately reflect their personal views about any and all of the securities or issuers referred to in this research report; (ii) no part of the analysts' compensation was, is or will be directly or indirectly related to the specific recommendation or views expressed in this report and (iii) no part of their compensation is tied to any specific investment transactions performed by Concorde Securities Ltd.

Name and job title of individuals involved in the production of this report are disclosed at the end of this report.

Concorde Securities Ltd. is a leading manager and underwriter of Hungarian equity offerings. We have investment banking and other business relations with a substantial percentage of the companies traded on the Budapest Stock Exchange and covered by our research department. Concorde Securities Ltd, its directors and employees may have a position in these securities, which may change at any time.

Concorde Securities Ltd. acted as Lead Manager of the private and public share placement of the shares of FHB in 2003, Masterplast in 2012 and Duna House in 2016. Concorde Securities Ltd. acted as the Co-lead Manager of Gedeon Richter's exchangeable bond issue in September 2004. Concorde Securities Ltd. has provided financial advice to Magyar Telekom.

Rating	Trigger					
Buy	Total return is expected to exceed 20% in the next 12 months					
Accumulate	Total return is expected to be in the range of 10-20%					
Neutral	Total return is expected to be in the range of 10%-(-10%)					
Reduce	Total return is expected to be in the range of -10-(-20%)					
Sell	Total return is expected to be lower than -20%					
Under Revision	The stock is put Under Revision if the covering analyst considers new information may change the valuation materially and if this may take more time.					
Coverage in transition	Coverage in transition rating is assigned to a stock if there is a change in analyst.					

#### EXPLANATION OF RATINGS AND METHODOLOGY

#### Securities prices:

Prices are taken as of the previous day's close on the home market unless otherwise stated.

#### Valuations and risks:

Analysis of specific risks to set stock target prices highlighted in our investment case(s) are outlined throughout the report. For details of methodologies used to determine our price targets and risks related to the achievement of the targets referred to in the main body of the report or at <u>Rating Methodology</u> on our website, visit (https://www.con.hu/wp-content/uploads/2016/04/Methodology\_concorde\_research.pdf?tstamp=201710021038)

#### Research disclosures:

Concorde Securities Ltd. may have published other investment recommendations in respect of the same securities/instruments recommended in this report during the preceding 12 months. Disclosure of previous investment recommendations produced by Concorde Securities Ltd. in the previous 12 months can be found at <u>Rating history</u>. (https://www.con.hu/wp-content/uploads/2016/04/Rating-history.pdf?tstamp=201710021038)

#### GENERAL

This report is provided for information purposes only and does not represent an offer for sale, or the solicitation of any offer to buy or sell any securities.

The information, and any opinions, estimates and forecast have been obtained from sources believed by us to be reliable, but no representation or warranty, express or implied is made by us as to their accuracy or completeness. The information, opinions, estimates and forecasts may well be affected by subsequent changes in market conditions. This document may not be reproduced in whole or in part, or published for any purpose.

REPRODUCTION OR REBROADCAST OF ANY PORTION OF THIS RESEARCH REPORT IS STRICTLY PROHIBITED WITHOUT THE WRITTEN PERMISSION OF CONCORDE SECURITIES LTD.

#### **DISCLAIMER II.**

This research/commentary was prepared by the assignment of Budapest Stock Exchange Ltd. (registered seat: 1054 Budapest, Szabadság tér 7. Platina torony I. ép. IV. emelet; company registration number: 01-10-044764, hereinafter: BSE) under the agreement which was concluded by and between BSE and Concorde Securities Ltd. (registered seat: H-1123 Budapest Alkotás utca 50., company registration number: 01-10-043521, hereinafter: Investment Service Provider)

BSE shall not be liable for the content of this research/commentary, especially for the accuracy and completeness of the information therein and for the forecasts and conclusions; the Service Provider shall be solely liable for these. The Service Provider is entitled to all copyrights regarding this research/commentary however BSE is entitled to use and advertise/spread it but BSE shall not modify its content.

This research/commentary shall not be qualified as investment advice specified in Point 9 Section 4 (2) of Act No. CXXXVIII of 2007 on Investment Firms and Commodity Dealers and on the Regulations Governing their Activities. Furthermore, this document shall not be qualified as an offer or call to tenders for the purchase, sale or hold of the financial instrument(s) concerned by the research/commentary.