

EQUITY NOTE: RÁBA Automotive Holding

Recommendation: SELL (unchanged)

Target price (12M): HUF 1,115 (revised up)

29 August 2022

Highlights

Equity Analyst: Ákos Szemán

Phone: +36 1 486 6277

Email: akos.szeman@otpbank.hu We revised up our 12M target price on Rába Automotive Holding (RABA HB; RABA.BU) to 1,115 HUF / share from the previous HUF 1,100. At the same time, we maintain the previous SELL recommendation. The company had strong revenue growth in Q2 and as a result the group achieved the highest sales revenue of the last decade both at half yearly and quarterly level. Raw material and energy prices, however, remained elevated, while a large exchange rate loss also weighed heavily on quarterly profitability. Additionally, the economic outlook keeps deteriorating given rising interest rates and slowing GDP growth, which could potentially result in lower demand for Rába's products. Finally, it is worth mentioning that the company acquired the remaining 75.1% of Rekard Hajtómű és Gépgyártó Kft. on July 1 and as a result it will operate as a wholly owned subsidiary going forward.

In terms of revenues the company had a very strong Q2, group sales increased to HUF 16.74bn (+35.8% YoY), domestic numbers rose to HUF 4.49bn (+25.5% YoY) and export reached HUF 12.25bn (+40% YoY). Export activities were especially strong in the EU and USA, but the smaller CIS and other markets segments registered a large decline of 100% and 40%, respectively YoY. In compliance with sanctions in force against Russia, Rába had no commercial activities with Russian partners in Q2.

The uncertainties caused by the Russia-Ukraine situation and the impact of sanctions raised inflationary pressures to unprecedented levels, the long-term outlook remains uncertain. The company faced extremely high raw material purchase prices in Q2. As a result, direct cost of sales rose by 36.5% in Q2 on a YoY basis to HUF 13.35bn, while G&A expenses grew by 6.9% YoY to HUF 2.09bn. Overall, the company had an operating profit of HUF 1.23bn and a net profit of only HUF 317.6 million primarily due to the above-mentioned exchange rate loss.

The broader economic outlook keeps deteriorating, the EC's latest economic forecast now projects 2.7% real GDP growth in 2022 and 1.5% in 2023 in the EU, while inflation is projected to peak at historical highs this year at 8.3%. It is also worth noting, that energy prices reached record highs in recent weeks in Europe.

HUFm	2022 Q2	2021 Q2	YoY Change
Domestic sales	4 493	3 579	26%
Export sales	12 249	8 751	40%
Net sales income	16 742	12 330	36%
Direct cost of sales	13 347	9 775	37%
Gross profit	3 395	2 555	33%
Cost of sales and			
marketing	116	124	-7%
General managing			
costs	2 090	1 955	7%
Other operating			
expenses	174	167	4%
Total operating			
expenditures	2 380	2 247	6%
Other incomes	219	1 097	-80%
EBIT	1 234	1 405	-12%
Net financial profit	-842	194	-
Pre-tax profit	445	1 618	-72%
Тах	128	155	-18%
After-tax profit	318	1 462	-78%

Financial highlights of Q2 2022 earnings report

•	<u> </u>		
	2022 Q2	2021 Q2	YoY Change
EPS (HUF)	23	109	-79%
4Q-rolling EPS (HUF)	-60	193	-
EBITDA (HUFm)	1 854	1 995	-7%
Gross profit rate	20.3%	20.7%	-0.4pp
EBIT rate	7.4%	11.4%	-4pp
EBITDA rate	11.1%	16.2%	-5.1pp
ROE	1.5%	6.7%	-5.2pp
4Q-rolling ROE	-3.9%	13.3%	-17.2pp
ROA	0.6%	3.2%	-2.6pp
4Q-rolling ROA	-1.7%	6.2%	-7.9pp

() otpbank

Source: Rába Automotive

Strong export growth in EU and USA, highest sales revenue of the last decade

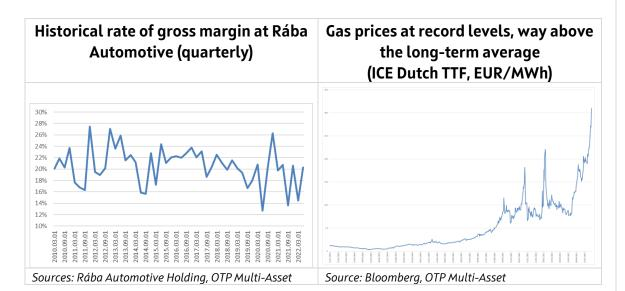
Rába Automotive's net sales revenue increased to HUF 16.74bn (+35.8% YoY) in Q2 2022, with domestic sales rising to HUF 4.49bn (+25.5% YoY) and export revenues rising to HUF 12.25bn (+40% YoY). Overall, in H1 2022 net sales revenue was up by 26.6% to HUF 30bn. The company mentioned that over H1 2022 there was still substantial business activity on the European truck and global agricultural vehicle markets, however, the passenger vehicle segment was characterised by a substantial decline due to supply issues. The strong demand for shipping and the corresponding increase in shipping costs incentivised the expansion and renewal of commercial vehicle fleets. As a result, Rába Group achieved the highest sales revenue of the last decade both at half yearly and quarterly level.

Export revenues to the USA jumped by 91.4% to HUF 1,131 million in Q2 2022 on a YoY basis. There was strong revenue growth in the EU markets as well, exports were up by 51% in HUF-terms (~10.5bn) YoY. Similar to last quarter, the CIS and 'other markets' geographical segments did not perform well, revenues were down 100% and 40%, respectively YoY. These markets, however, represent a relatively smaller portion of the overall revenues (~9.7% in Q2 2021 and ~3.6% in Q2 2022). The company stated as well that in compliance with sanctions in force against Russia, Rába had no commercial activities with Russian partners in Q2 2022.

In terms of business units, the export performance was driven by 'Axles' in Q2 as USA sales jumped by 91.4% to HUF 1.13bn and EU sales were up by 51.1% to HUF 7.58bn YoY, which more than offset the continued decline in CIS and 'other markets' revenues. The 'Automotive Components' segment performed good as well, EU sales grew by 39.5% YoY to HUF 2.7bn, while the 'Vehicles' segments delivered HUF 212 million export revenues during Q2 2022 (none in base period).

The weakening HUF supported sales performance in HUF-terms as the EUR/HUF rose by 8.8% and the USD/HUF rose by 23.2% YoY when comparing quarterly averages.

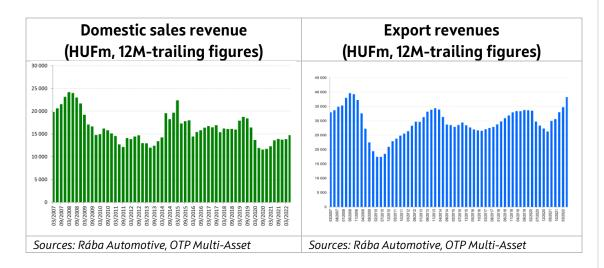
() otpbank



As a result of continued strong export revenue growth on a Group level, the export's share in total sales volume increased to 73.2% in Q2 2022, the same ratio was 71% in Q2 2021.

Significant growth in domestic sales contributed to Group results as well

Domestic sales performance was very strong in Q2, revenues jumped by 25.5% YoY to HUF 4.49bn. The 'Axles' unit was able to expand in the domestic market by 45.8% YoY to HUF 1.86bn. The 'Automotive Components' segment performed good as well, domestic sales were up by 27.1% YoY to HUF 2.54bn. At the same time, the 'Vehicles' segment was down by 20.1% YoY to HUF 290 million. The sales figures of the 'Vehicles' business unit are fundamentally influenced by the reorganisation of the production of steel structures for civilian applications from the 'Vehicles' business unit into the activities of the 'Axles' business unit.

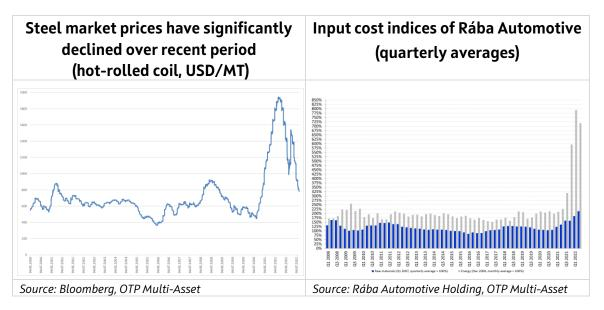




Record high purchase prices, increasing expenses and significant uncertainty

The company notes that uncertainties caused by the Russia-Ukraine situation and the impact of the sanctions raised inflationary pressures to unprecedented levels and regarding the long-term outlook, extended uncertainty and continued drastically high purchase prices can be expected. Over Q2 2022, the Group still faced with extremely high steel raw material purchase prices, which were up by 56.3% YoY. It is worth noting that the steel market has somewhat cooled over the recent weeks due to recessionary fears, but significant uncertainty remains. Energy prices, however, reached unprecedented levels, European natural gas prices have spiked above 300 EUR / MWh, which is 30-40x higher compared to the levels seen in 2020 August and almost 7x higher YoY. The electricity market is also characterised by record prices, while oil remains around USD 100 / barrel, which is also high in historical context. The company mentions that their contracting terms made it difficult to fix energy purchase prices, so they primarily manage the effects of the energy crisis by increasing integrity and making sales prices more flexible.

The direct cost of sales rose by 36.5% in Q2 on a YoY basis to HUF 13.35bn, while G&A expenses grew by 6.9% YoY to HUF 2.09bn. This was slightly offset by a 6.5% decrease in sales and marketing expenses. Overall, in H1, direct cost of sales jumped by 30.6%, while G&A expenses are up by 26.9%, which compares to a 26.6% increase in sales revenues.



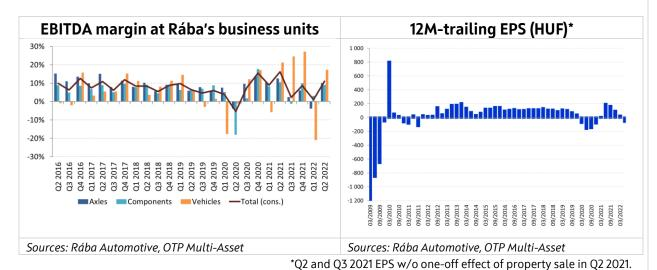
Following a significant Q1 loss the company was profitable again

Quarterly gross profit rose by 32.9% YoY in the April-June period, to HUF 3.39bn, while EBIT was down by 12.2% to HUF 1.23bn. The latter is mostly the result of an 80% decline in other revenues (last year the company sold a real estate item, which resulted in a large 'other revenue' figure). Gross profit rate was 20.3% in Q2 and 0.4pp lower YoY given strong revenue growth was more than offset by cost increases. The EBITDA rate was 11.1% (HUF 1.85bn), down by 5.1pp YoY. The 'Axles'

unit generated HUF 692 million, the 'Automotive Components' unit HUF 357 million, while the 'Vehicle' segment HUF 85 million operating profit in Q2.

() otpbank

Net financial loss amounted to HUF 842 million, which heavily weighed on quarterly profitability (mostly a result of exchange rate loss). After taxation, quarterly profit was HUF 317.6 million after HUF 569.6 million loss in Q1 2022 and HUF 1.46bn profit in Q2 2021. As a result, quarterly EPS was HUF 23, while it was HUF 109 a year before. The large difference between the EPS figures is, however, mostly the result of the above-mentioned real estate transaction and FX losses.



Comments

- Rába's performance in Q2 was significantly better relative to the previous quarter driven by strong sales growth. The large net profit difference YoY is also skewed by a real estate transaction, a one-off item. Nonetheless, the external environment remains extremely challenging due to the record energy prices, other inflationary pressures and a deteriorating economic outlook. This could potentially result in lower demand for Rába's products.
- The registration figures of medium and heavy-duty trucks in the EU showed a slight improvement of 2.2% in June YoY (26,736 vs. 26,158), where Spain posted the biggest gain (+25.6%) according to ACEA. France and Germany, however, recorded losses, 10.9% and 4.2%, respectively. Over the first half of 2022, medium and heavy-duty vehicle registrations in the EU dropped by 2.5% and with the exception of Spain, all major markets recorded declines. It is worth noting that the medium and heavy-duty market is still holding up significantly better than the light commercial vehicles market, which registered a 23.9% decline over the first half of 2022 and 26.8% in June YoY.
- Rába's European peer, Volvo, reported strong growth and improved profitability in Q2. Net sales increased by 31% YoY in Q2 (SEK 118.9bn vs. 90.6bn), while operating income was up by close to 21% (SEK 13.7bn), which translates into an operating margin of 11.6%. Net income for the quarter was SEK 10.5bn, which is an improvement of 16% YoY. The company said that it had extra costs related to supply chain disruptions and higher costs for material but continued to work proactively and successfully with price management to mitigate these effects. Truck deliveries increased by 27% to 29,809 vehicles in Europe in Q2 YoY, but order intake declined by 25% to 26,595 vehicles due to restrictive order-slotting for 2023.



Another peer, Scania, had a worse Q2: while net sales were up by 2% YoY, operating income declined by 40% resulting in a significantly worse operating margin (7.6% vs. 13% YoY). Net income was also down by 35% in Q2 YoY. The company noted that earnings were negatively affected by lower vehicle volume and increased cost of input goods, weaker capacity utilisation in production due to component shortage, and by revalued assets and provisions for bad debt made due to the developments in Ukraine and Russia.

- The **demand for medium and heavy buses & coaches in the EU** dropped by 8.7% in June YoY (2,394 vs. 2,622). Overall, new bus and coach registrations across the EU over the first half of 2022 rose by 2.8% given the strong boost provided in March and May. Among the key markets, Spain posted the strongest result (+46.2%), while German demand was weak (-20.5%).
- The Russia-Ukraine situation continues to negatively affect the EU economy, which means lower growth and higher inflation. The seasonally adjusted GDP in Q2 2022 increased by 0.7% in the euro area and by 0.6% in the EU QoQ according to Eurostat. Compared with the same quarter of the previous year, seasonally adjusted GDP increased by 4% both in the euro area and in the EU. The EC's latest economic forecast (European Economic Forecast – Summer 2022) projects that real GDP will grow by 2.7% in 2022 and 1.5% in 2023 in the EU. The Spring 2022 forecast had the same figure for this year, but estimated a higher, 2.3% growth for 2023. At the same time, the forecast for inflation has been revised considerably upwards compared to the Spring forecast. The Russia-Ukraine situation has put additional pressures on energy and food commodity prices and a further surge in gas prices is set to pass through to consumers via electricity prices as well. Annual average inflation is now projected to peak at historical highs in 2022, at 8.3% in the EU, before easing in 2023 to 4.6%. The forecast warns, however, that further increases of gas prices could strengthen the stagflationary forces at play and they could lead to a sharper tightening of financial conditions that would not only weigh on growth, but also on financial stability.
- Raw material prices are down but energy remains a serious concern: steel market prices have significantly declined over the past few weeks due to strong recessionary fears, which would result in lower demand from the construction, automotive and other industries. As an example, US Midwest HRC prices are down 45% YTD and almost 60% YoY. On the other hand, energy prices remain extremely high. European natural gas prices are at record levels given reduced gas flows from Russia, the Dutch TTF spot spiked above 300 EUR / MWh, which is almost 7x higher YoY and 30-40x higher compared to the levels seen in 2020 August. We can see a very similar pattern in European electricity prices given natural gas plays an important role in power generation: German, French and Hungarian day-ahead prices are now hovering around 600-700 EUR / MWh, an unprecedented level. This naturally translates into higher electricity and heating costs, which weighs on energy intensive industries given elevated costs of production and higher utility bills. Finally, oil prices are still close to 100 USD / barrel despite recessionary fears given tight market conditions and possible gas-to-oil switch during the winter.



Valuation

- The group had strong revenue growth in Q2, and the steel market has somewhat cooled over the recent weeks, however, energy prices are still at record highs and inflationary pressures remain, while the economic outlook is clearly deteriorating. The outlook in terms of profitability remains challenging, while uncertainties abound in both the revenue and the cost sides, which makes forecasting difficult.
- The profitability ratios in Q2 show a decline on a YoY basis, however last year's figures were higher than usual given a substantial real estate transaction that had HUF 815 million impact on profitability (HUF 61 impact on EPS). There was also a large net financial loss item because of exchange rate loss, which heavily weighed on quarterly profitability.
- The company acquired the remaining 75.1% of Rekard Hajtómű és Gépgyártó Kft. (Phase 2) using the option offered to Rába after H1 closing on July 1. As a result, Rekard will operate as a wholly owned subsidiary of Rába. In 2021, Rekard had a revenue of HUF 3.43bn (69% from exports), EBIT of HUF 40 million and net income of HUF -0.6 million.
- We have increased our revenue expectations for 2022 from HUF 47.8bn to HUF 55.9bn given strong sales growth in H1 and the above-mentioned acquisition. We expect HUF 1.12bn EBIT and HUF 3.49bn EBITDA in 2022, up from HUF 478m and HUF 2.85bn, respectively.
- After 12M EPS of HUF 94 last year, our forecasts suggest 12M EPS could decrease to HUF 17 in 2022 (revised up from HUF 12). We assume no dividends paid in 2022 and 2023 given the challenges.
- We revised slightly up our 12M target price to 1,115 HUF/share from the previous HUF 1,100. The new TP reflects the stronger sales growth, which is largely offset by rising costs and interest rates, while the economic outlook keeps deteriorating. Our valuation model focuses on the forecast horizon between 2022 and 2026.
- The new 12M TP is 2.6% lower than the HUF 1,145 closing price on 26 August.

								FCFF in the
Rába's valuation (HUFm)	2020	2021	2022	2023	2024	2025	2026	explicit period
FCFF	2 466		-3 383	566	679	749	1 444	
Discount factor	0,95	0,94	0,89	0,79	0,70	0,64	0,59	
DCF	2 334	-2 300	-3 022	448	477	480	848	-770
Terminal value (HUFm)								43 745
Net present value (HUFm) of TV								25 673
Enterprise Value (incl. possible future property								
sale) HUFm								26 647
Net debt								12 889
Equity value - Dec 31 2022, HUFm								13 758
Number of shares								13 352 765
Expected return on equity								8,2%
12M Target price								1 115
Current price								1 145
Upside/Downside								-2,6%
TR Upside/Downside								-2,6%

Deduction of 12M target price

Source: OTP Multi-Asset

© otpbank

CONSOLIDATED INCOME STATEMENT	HUFm					
	2019	2020	2021	2022E	2023E	2024E
Domestic sales	16 257	11 560	13 578	15 208	14 200	14 342
Export sales	33 525	27 194	32 857	40 743	38 393	38 777
Total sales revenue	49 782	38 754	46 436	55 951	52 594	53 120
Direct cost of sales	-40 463	-30 722	-37 617	-45 600	-42 864	-42 761
Gross profit	9 319	8 032	8 819	10 351	9 730	10 358
Indirect costs of sales	-7 979	-7 806	-6 841	-9 232	-8 994	-8 765
EBIT	1 340	227	1 978	1 119	736	1 594
EBITDA	3 455	2 568	4 370	3 487	3 081	3 915
Net financial profit/loss	-411	-900	-208	-900	-300	-300
Profit before tax	1 004	-669	1 775	327	436	1 294
Тах	-433	-361	-503	-101	-135	-401
After-tax profit	572	-1 030	1 272	226	301	893
Dividend	267	0	0	0	0	177
EPS	43	-77	94	17	23	67
Adjusted EPS**	43	-77	33	17	23	67
DPS	20	0	0	0	0	13

*Unconfirmed, estimated on the basis of official consolidated total sales and preliminary export sales figures.

**W/o one-off effect of property sale terminated in Q2 2021

CONSOLIDATED BALANCE SHEET	HUFm					
	2019	2020	2021	2022E	2023E	2024E
Property, plant, equipment	25 394	25 986	25 417	26 644	26 911	27 180
Intangible assets	175	89	41	11	6	4
Non-current assets	26 563	26 979	26 285	27 424	27 686	27 549
Inventories	7 651	5 863	9 942	13 148	12 885	12 218
Receivables and other current assets	6 488	5 948	7 683	11 190	11 571	11 686
Cash and cash equivalents	805	3 303	1 246	1 119	1 315	1 594
Current assets	15 006	15 226	18 872	25 458	25 771	25 497
TOTAL ASSETS	41 569	42 205	45 156	52 882	53 457	53 047
Share capital	13 473	13 473	13 473	13 473	13 473	13 473
Own shares	-109	-109	-109	-109	-109	-109
Capital reserve	0	0	0	0	0	0
Stock option reserve	0	0	0	0	0	0
Retained earnings	7 833	6 533	7 816	8 041	8 343	9 057
Total Equity	21 197	19 897	21 180	21 406	21 707	22 421
Long-term loans and other liabilities	3 567	6 207	8 253	8 726	9 598	9 119
Provisions	237	40	0	0	0	0
Non-current liabilities	3 917	6 540	8 516	8 939	9 708	9 230
Loans and credits	5 354	3 505	2 128	5 282	4 409	4 889
Payables and other short-term liabilities	10 929	11 811	12 781	16 479	16 915	15 806
Current Liabilities	16 455	15 769	15 460	22 537	22 042	21 396
TOTAL EQUITY AND LIABILITIES	41 569	42 205	45 156	52 882	53 457	53 047

CONSOLIDATED CASH FLOW	HUFm					
	2019	2020	2021	2022E	2023E	2024E
EBITDA	3 455	2 568	4 370	3 487	3 081	3 915
Cash flow from operation	8 379	5 541	-1 468	125	3 172	2 864
Cash flow from investment	-8 658	-3 074	-981	-3 508	-2 606	-2 185
FCFF	-278	2 466	2 450	-3 383	566	679
FCFE	111	2 499	2 843	-378	359	472

Sources: Rába Automotive, OTP Multi-Asset



Risks surrounding Rába's economic activity

Liquidity risk: In the current covid crisis, liquidity and debt issues came to the fore as companies must maintain liquidity and solvency at a time when revenues decline in a better case, or simply vanish for a period in the worst case. In industry comparison, Rába operates with relatively low liquidity, which further decreases in times of economic distress (e.g. the financial crisis of 2008/2009). Earlier data prove that Rába's liquidity position already weakened by end-2019 and remained at the same low level in Q1 2020. In Q2, liquidity ratios deteriorated, but by end-Q4 2020 current ratio, quick ratio and cash ratio also improved compared to end-2019. When assessing Rába's indebtedness, it stands out that it is lower than it was in 2008/2009. The company had a Net Debt / EBITDA ratio of 2.5x at the end of 2020, while it was 2.1x at the end of 2021.

FX risk: As export sales have a dominant share in Rába's sales performance, the company is exposed to exchange rate fluctuations. About 60–70% of the total sales revenue is FX-dominated, which climbed from 65% in 2017, to 67% in 2018 and in 2019, to 70% in 2020, and to 71% in 2021. Exports' weight in sales revenues is expected to remain above 70% in the coming years.

With the Hungarian economy returning to the path of recovery and as inflation came to fore, the MNB started a tightening cycle and raised the base rate from 0.6% to 10.75% in several steps. The aim was to reverse the HUF's weakening trend and tackle inflation, but the results were mixed. The tightening of monetary conditions is expected to cause gradual HUF appreciation and consequently, the strengthening HUF stops supporting Rába's HUF-denominated export performance.

Raw material & energy prices: Steel prices on the global commodity market started to decline in mid-2018. Since the second half of 2018, benchmark steel prices have been dropping, and by the middle of 2019, prices fell more than 20%, when comparing quarterly averages. Steel benchmark kept on falling throughout the second half of Y2019 and the first half of 2020 and bottomed out in Q3 2020. Since then, hot-rolled coil benchmark price has skyrocketed: the average price in Q4 2021 was 230% above the quarterly average registered in Q4 2020, however, this was followed by a sharp downturn towards the end of the year. This did not last long, and prices bounced back after the start of the Russia-Ukraine conflict. Recently, however, due to recessionary fears raw material prices have fallen back again.

Economic environment: The economic landscape radically changed in Q1 2020 due to the coronavirus pandemic, and economies went off from their previously expected growth paths. There is still a lot of uncertainty considering the possible recovery and normalization, which also adds downside risk to our forecast. And while Hungary's monetary and exchange rate policies are also changing, in case of an external shock, like the current one, we can see that the monetary policy will be able to accommodate itself to that situation through exchange rates.

Risks surrounding Rába's property for sale: According to Rába's earlier announcement on the resolutions of the BoD on behalf of the shareholders' AGM in 2020, the



management was authorized the sell part of the company's property portfolio. It is expected to be fulfilled in one year's time. When it happens, the sales revenue as a oneoff item will add some 83 HUF/share to Rába's enterprise value, calculated based on the disclosed data. However, in the current environment, companies may postpone their investment plans, while administrative and regulatory hurdles may also hinder the transaction.

Labour supply: Labour market developments, particularly the labour shortage that prevailed earlier, may have arrived at a point when it may harm the companies' growth potential, and result in higher labour costs, or extra capex need to substitute labour force with robotization, or may lead to chronic capacity shortage. Rába is located in Western Hungary, where unemployment practically vanished, and the local labour market is very supply-driven. However, covid may change the landscape in this sense as well, but its effect is hardly palpable at this point, as wage dynamics in the manufacturing industry remained at an elevated level this year, the latest statistics show.

With the fast recovery of the Hungarian economy, the unemployment caused by the pandemic may get absorbed very quickly, and result in tight labour market. This will further strengthen wage dynamics, which did not really lose steam even in the period hit by the pandemic. Further increasing payroll expenses may dent Rába's profitability again.

Ownership: In mid-July Rába announced an ownership change concerning Rába's main shareholder MNV (Hungarian National Asset Management Inc.). Under the recently decree, Nemzeti Védelmi Ipari Innovációs Zártkörűen amended Működő Részvénytársaság (National Defence Industry Innovation Ltd.; NVII) has been appointed to exercise all of the rights and obligations of the state as owner, as of 4 June, 2021. The shares of Rába Automotive Holding owned by the Hungarian state were transferred on 20 July 2021 from the securities account of MNV Zrt to the securities account of NVII. On 23 August, Rába published an announcement about the disposal of voting rights, informing that the influence of NVII in Rába Automotive has changed. According to media reports, which offer more details, the tight-lipped official announcement covers that 20% of Rába's voting right has been placed from NVII to the 'Foundation for Széchenyi University'. Furthermore, the company announced on 18 February 2022 that the remaining voting rights of NVII have been acquired by the Ministry for Innovation and Technology. As a result, the voting rights of NVII decreased from 54.83% to 0%.



Notes:

The initiation report, which contains the assumptions of the models used, is available here.

The valuation methodology used in this present equity research note to determine our price targets and recommendations is available here. (Also available in Hungarian)

This investment recommendation has not used proprietary models.

The risk warning, which includes the adequate explanations of the length of time of the investment to which the recommendation relates as well as a sensitivity analysis of the assumptions, is indicated in the part of this recommendation where the length of time and the risks of the investment are presented.

Any information relating to the date and time for the price mentioned in this recommendation is revealed in the part of the recommendation where the given price is indicated.

OTP Bank Plc's recommendations and price targets history for Rába Automotive Holding in the past twelve months:

Period	Recommendations	Percent of Recommendations
	BUY	0%
Q3 2021	HOLD	100%
	SELL	0%
	BUY	0%
Q4 2021	HOLD	100%
	SELL	0%
	BUY	0%
Q1 2022	HOLD	100%
	SELL	0%
	BUY	0%
Q2 2022	HOLD	0%
	SELL	100%

Date	Recommendation	Target Price	Publication
21/05/2021	HOLD	HUF 1353	Quarterly Earnings Update
26/08/2021	HOLD	HUF 1476	Quarterly Earnings Update
01/09/2021	HOLD	HUF 1476	Equity Note
18/11/2021	HOLD	HUF 1400	Quarterly Earnings Update
25/02/2022	HOLD	HUF 1350	Quarterly Earnings Update
22/04/2022	HOLD	HUF 1350	Equity Note
23/05/2022	SELL	HUF 1100	Quarterly Earnings Update

The list of all recommendations made in the past 12 months is available here.



<u>Disclaimer 1</u>

This research/commentary was prepared by the assignment of Budapest Stock Exchange Ltd. (registered seat: 1013 Budapest, Krisztina körút 55.; company registration number: 01-10-044764, hereinafter: BSE) under the agreement which was concluded by and between BSE and OTP Bank Plc (registered seat: 1051 Budapest, Nádor u. 16., company registration number: Cg. 01-10-041585, hereinafter: Investment Service Provider). This research/commentary was made with the joint, equally proportional financing of the BSE and the company that is the subject of this research/commentary.

The Investment Service Provider's policies and procedures ensure the independence of this research/commentary, and the Investment Service Provider has undertaken not to accept any instructions or additional remuneration from the company involved in the research/commentary.

BSE shall not be liable for the content of this research/commentary, especially for the accuracy and completeness of the information therein and for the forecasts and conclusions; the Service Provider shall be solely liable for these. The Service Provider is entitled to all copyrights regarding this research/commentary however BSE is entitled to use and advertise/spread it but BSE shall not modify its content.

This research/commentary shall not be qualified as investment advice specified in Point 9 Section 4 (2) of Act No. CXXXVIII of 2007 on Investment Firms and Commodity Dealers and on the Regulations Governing their Activities. Furthermore, this document shall not be qualified as an offer or call to tenders for the purchase, sale or hold of the financial instrument(s) concerned by the research/commentary. This research/commentary cannot be deemed as an incentive to enter into contract or covenant.

<u>Disclaimer 2</u>

1. Pursuant to the Commission-delegated regulation 2017/565/EU of the European Parliament, the content of this document shall be considered as an investment research, which recommends or suggests an investment strategy, explicitly or implicitly concerning one or more financial instruments or the issuers of financial instruments, including any opinion as to the present or future value or price of such instruments. The statements in this investment research contain objective or independent explanation. Furthermore, pursuant to Directive 2014/65/EU of the European Parliament and of the Council, this document shall be considered as investment recommendation. This document does not take into account investors' individual interests, circumstances, or objectives; therefore, in the absence of personal recommendation, it shall not be considered as an investment advice.

OTP Bank intends to make this document available to its clients or to the public, or to make it accessible to other persons in a way that allows this document to be disseminated to the public.

2. Information herein reflects the market situation at the time of writing. It provides only momentary information and may change as market conditions and circumstances develop. Additional information may be available on request. Where a figure relates to a period on or before the date of communication, the figure relates to the past and indicates a historic data. Past performance is not a reliable indicator of future results and shall be not treated as such. OTP Bank makes no representation or warranty, express or implied, is made regarding future performance of any financial instrument mentioned in this communication. OTP Bank shall have no liability for the information contained in this for any loss or damage whether direct, indirect, financial, economic, or consequential, whether or not caused by the negligent act or omission of OTP Bank, provided that such limitation of liability shall not apply to any liability which cannot be excluded or limited under the applicable law.

- **Otp**bank
- 3. The issuer of this report does not claim that the information presented herein is perfectly accurate or complete. However it is based on sources available to the public and widely believed to be reliable. Also the opinions and estimates presented herein reflect a professional subjective judgment at the original date of publication and are therefore subject to change thereafter without notice. Furthermore there can be no guarantees that any market developments will unfold as forecasted. Opinions and estimates constitute our judgment and are subject to change without notice.
- 4. The issuer(s) of the product(s) mentioned in this document do not hold more than 5% of OTP Bank's registered capital. OTP Bank is a market maker of the financial instrument that is discussed in this document. Neither was OTP Bank a lead-manager (organizer) or joint lead manager (organizer) of any public placement of the issuer's financial instruments (e.g. securities) in the previous 12 months. Regarding investment services defined in Sections A and B of Annex 1 of Directive 2014/65/EU, OTP Bank is not a party of the agreement with the issuer. OTP Bank maintains a conflict of interest policy and it keeps such records, and is has requirements that regulate the transmission of bank secrets and securities secrets, which requirements shall be considered as the effective internal organizational and management solutions as well as information barriers to prevent or manage conflicts of interest. The remuneration of the person(s) participating in preparing the recommendation is not directly related to the transactions carried out as part of the investment services specified in Sections A and B of Annex 1 of Directive 2014/65/EU, or to transactions carried out by them or by other legal entities of the same group or to trading fees that they or another legal person of the same group receive. OTP Bank does not hold net long or short positions that exceed 0.5% threshold of the issuer's total registered capital.
- 5. OTP Bank has developed appropriate internal procedures for (i) the personal transactions and tradings of financial analysts and other relevant persons, (ii) the physical separation of the financial analysts involved in the production of investment research and other relevant persons; moreover, information barriers have been implemented, (iii) for accepting and managing incentives and remuneration.
- 6. This communication does not contain a comprehensive analysis of the described issues; it is only for information purposes. No part, chapter, or the entirety of this information shall be considered as investment advice, not even if any part of this document contains a description of a certain financial instrument in terms

of its possible price or yield development, and the related investment options. This information shall not be considered as legal, tax or accounting advice.

- 7. This information reflects the market situation at the time when the document was prepared. You may request more information from OTP Bank. This document was prepared based on publicly accessible information made available to OTP Bank from one or more sources. This document was prepared using data, facts and information from the following essential sources: Bloomberg, Reuters, Hungarian Central Statistical Office, Eurostat, Magyar Nemzeti Bank (Hungary's central bank), and European Central Bank (ECB). Although the information in this document has been prepared in good faith from sources that OTP Bank believes to be reliable, we do not represent or warrant its accuracy or completeness. This document represents the opinion and estimations of analysts at OTP Research, based on publicly available data. You may receive different recommendation from the staff of OTP Bank, in particular if you are provided investment advice based on an investment advice agreement. The content of this document is based on the opinion of OTP Research's analyst at the time when the document was prepared, and they may be subject to change at any time in the future without further notice.
- 8. Please be informed that, irrespective of the statements of this investment research, OTP Bank is entitled to deal or trade as market maker, acting in good faith and in accordance with the usual way of market-

making, with the financial instruments distributed by the issuer(s) specified in this document, as well as to provide other investment activities or ancillary (investment) services, and/or other financial or ancillary financial services to the issuer and other persons.

() otpbank

- 9. This document shall not be a basis for any further analysis in relation to the financial instruments contained therein. Any reference in this document to the future distribution of a financial instrument shall be construed as indicative, preliminary and informative, and any analysis of such financial instrument is exclusively based on publicly available information listed in the respective prospectus or announcement. The content of this document shall not imply that OTP Bank acts as an agent, a fiduciary, or an advisor to, or on behalf on, any prospective purchaser of the financial instruments discussed herein.
- 10. For certain persons, access to the products and/or services discussed in this document may not be granted, or it may be limited. The act of preparing this document by OTP Bank, its uploading to the website, its publication may under no circumstances be considered as OTP Bank's intention to make available product and/or service information in the prospectus to persons whom any country or state prohibits from having or obtaining the given product and/or service, including the promotion and the advertisement thereof. This communication and any of the financial instruments and information contained herein are not intended for the use of private investors in the UK and US. OTP Bank is not allowed to provide direct investment services to US investors. Any individual decision or investment made based on this publication is made solely at the risk of the client and OTP Bank shall not be held responsible for the success of the investment decisions or for attaining the Client's target.
- 11. This publication contains generic presentation of information and knowledge, thus it does not take into account the individual clients' unique and special interests, financial condition, or their ability and willingness to take risks. Therefore please contact our staff or contact your banking consultant for advice before you make an investment decision. The assessment and the consideration of the individual circumstances is provided by the suitability and compliance tests that assess clients' financial knowledge, experience, risk-taking abilities, as well as the examination of the target market.
- 12. Before making an informed decision to invest and to use the services, please carefully read through all documents, including the documentation, prospectus, regulations, terms and conditions, announcements and key information documents for that product/service, and carefully consider the subject, the risk, the fees and costs of your investment, the possibility of any loss, and seek information about the tax regulations regarding the product and the investment. The prices of financial instruments and securities are changing, outrights sales are realized at then current market prices, which may involve losses.

The information and opinions in this document do not substitute or take the place of the issuance documentation for the given financial assets (e.g. prospectus, fund management rules), or their brochures or announcements.

13. You assume total responsibility and risk for any specific decision or investment; OTP Bank shall not be held responsible for the effectiveness of investment decisions or for reaching your purpose, nor for the individual investment decision made based on this document or any part thereof, or for their consequences.

Investments in financial instruments carry a certain degree of risk, which may affect the effectiveness of the investment decision, and investors may not receive the whole amount they had expected the investment to

yield in their investment targets; they may not preserve even the invested amount, therefore the invested capital might even decrease, be wholly lost, or even lead to additional payment obligation.



- 14. Trading with leveraged products (such as foreign exchange contracts, or shares and indices that have underlying products) carries a considerable amount of risk, and these products are not suitable for all investors. Trading with leveraged products carries the risk of losing all capital, and it may incur losses that exceed the amount invested.
- 15. The figures and information described herein refer to the past, and past performance is not a reliable indicator of future yields, changes, or performance. The changes on money and capital markets, the fluctuation of prices, the development of investments and their yields are influenced by the combined effect of multiple factors; one important factor of them is the change in investors' expectations. The development of prices, the future yield of financial assets, indices or indicators, the examination of their changes, trends, and future performance is based on estimations and forecasts, which forecasts do not allow reliable conclusions to be drawn about the future moves of prices, real future yields, changes, or performance. For each product and service, please assess their tax accounting implications, and other tax consequences, taking into account that they cannot be precisely assessed without knowing the effective tax regulations of the client's individual circumstances; and these legislative provisions as well as the circumstances may change over time.
- 16. OTP Bank reserves the right to modify this document in the future, without prior notice. The planned frequency of updates to the recommendation is quarterly. The initiation report preceding this research was published on 18 December 2017.
- 17. OTP Bank (business registration number: 01-10-041-585; registered seat: Nádor utca 16., Budapest H-1051, Hungary; authorised by Magyar Nemzeti Bank (former supervisory authority: Hungarian Financial Supervisory Authority, 'PSZÁF'). Supervisory authority: Magyar Nemzeti Bank (National Bank of Hungary – H-1054 Budapest, Szabadság tér 9); financial customer services: H-1013 Budapest, Krisztina krt. 39. The terms and conditions of this equity research and disclaimer shall be governed by and construed in accordance with Hungarian law.
- 18. Please note that the Internet is not a secure environment and OTP Bank does not accept any liability for any loss caused by the result of using this report in a form altered or delayed by the wilful or accidental interception, corruption or virus infection.
- 19. OTP Bank, in compliance with the applicable law, assumes no responsibility, obligation, warranty or guarantee whatsoever for any direct or indirect damage (including losses arising from investments), or for the costs or expenses, detrimental legal consequences or other sanctions (including punitive and consequential damage) sustained by any natural or legal person as a result of the purchase or sale of financial instruments or engaging investment services described herein, even if OTP Bank was warned of the possibility of such occurrences.
- 20. If you received this document from OTP Bank Plc, then it was sent to you with your previous consent. You may withdraw this permission by sending an e-mail to research@otpbank.hu or writing a letter addressed to 'Research Center', Hungary H-1051, Budapest, Nádor utca 21. Please refer to your name and e-mail address in both cases.
- 21. The personal data in this investment research are processed by OTP Bank. The legal basis for processing the data is the legitimate interest of OTP Bank. The detailed information about the processing of personal data and the related rights of data subjects is available <u>here</u>.

This document was prepared by: Ákos Szemán Equity Analyst



OTP Research

This document was finalized at 12:27:19 PM on 29 August 2022